Fall Administrators' Meeting

September 14 – 15, 2017
Arkansas Adult Learning Resource Center
Little Rock, AR

Administrators' Meeting Day 1

Thursday, September 14, 2017

Welcome

Laura McNeel State WAGE™ Coordinator

New State Staff & Directors Recognition

Dr. Trenia Miles *Deputy Director*



Cherie Conner

North Arkansas College

- B.A. Business Administration Management
- MBA in Human Resource Management from St. Leo University
- Actively involved in the community:
 - Chamber of Commerce Ambassador (receiving the 2017 Ambassador of the Year Award),
 - Boone County Single Parent Scholarship Board Member,
 - Beta Upsilon Sorority- raising money for area needy kids and St. Jude.



Debbie Feagin

Crowley's Ridge Technical Institute/ East Arkansas Community College

- A.A. from East Arkansas Community College
- B.S. from Arkansas State University
- M.B.A. from University of North Alabama
- 34 years in education
- Traveling and spending precious moments with her two granddaughters, ages 4 and 6.
- Resides in Forrest City with her husband and their Shih Tzu, Feisty.



John Kelly

Arkansas Northeastern College

- Undergraduate School of Cosmetology
- B.A., Education-History, Arkansas State University
- Educational Administration degree and a Special Education degree
- Doctoral program, University of Arkansas (currently enrolled)
- Former high school principal
- Selected for the National Endowment for the Humanities workshops
- Received recognition as Outstanding Alumnus from the Arkansas Community College Association (ACC) in 2015, and was accepted into Arkansas Leadership Academy's Master Principal Institute.

Trish Miller

Ozarka College

- B.S. in Education from U of A Fayetteville
- M.S. in Education from Arkansas State University
- 28 years with Ozarka College's Adult Education
- A native of Izard County, Arkansas
- Resides in Melbourne with her husband, Kirk, of 29 years.
- Co-owns a business with her husband

Randy Morris

College of the Ouachitas

- MBA, Franklin University
- 6 years as Outreach Coordinator for the Career Pathways program as the Outreach Coordinator;
- Two years as DOL Project Manager at College of the Ouachitas;
- Two years as Southeast Region Program Advisor for the Arkansas Department of Career Education ("which at that time became the best region in the state of Arkansas but not anymore").
- Enjoys coaching his son's sports teams,
- Making a delicious crockpot cobbler,
- Listening to "tall man" jokes.

Jenna Robbins

ASU Mountain Home

- B.A. in Arkansas State University
- Administrative Specialist, Instructor
- Jenna is a native Arkansan and resides in Viola with her husband, Brad, and son.

Thomas Schlauch III

ASU-Mid South

- GED® graduate, BS in Physics, MA in Teaching
- Former Director of Crittenden County Literacy Council
- After a car accident in his mid-20s, Thomas had to relearn how to walk, talk, and all the academics needed to return to college. After a year of strenuous and constant therapy and practice, he returned to college. Thomas was later inducted into the National Honor Society for Physics.
- Thomas and his wife will soon welcome their first child into the world!

Larry Schleicher

Little Rock School District

- B.S. in Education, Northwest Missouri State University; M.A. in Educational Leadership, Saint Louis University.
- Served in the Army from 1981 1993; Principal at Stevens Middle School from 2006 - 2013; Principal of Hall High School from 2013- 2017.
- Major educational and personal achievements include:
 - Guiding Stevens Middle School from a 98.2% below basic to AYP in 2010-11
 - Surviving a head-on car crash
 - He thanks his legs for always supporting him, his arms for always being at his side, and his fingers, because he could always count on them.

Patty Hensen Sullivan

Executive Director, Ozark Literacy Council

- Bachelor's in Communication from Arkansas State University;
 Master's in English from the University of Louisiana.
- Grant and proposal writer for non-profits; teaching developmental English, ESL, and distance learning.
- Peace Corps volunteer in Rwanda
- Volunteered with the Juvenile Diabetes Research Foundation
- Membership
 - Fayetteville Public Library Foundation board,
 - Rotary Club of Fayetteville,
 - The Arkansas chapter of Grant Professionals Association,
 - Association of Fundraising Professionals.

Attendee Introductions

Laura McNeel State WAGE™ Coordinator

Leadership Approach to Program Management and Improvement

Lupe Ruvalcaba, Consultant



Leadership Approach to Program Management & Improvement

Leadership vs Management

Guadalupe C Ruvalcaba

luperuvalcaba1@gmail.com

Agenda

- I. Welcome and Introductions
- II. Looking deeper into Leadership and Management
- III. What's your Leadership style?
- IV. Building a Learning Culture
- V. On the road to enhancing Leadership Effectiveness
- VI. Planning our "Next Steps"
- VII. Final Reflection

Goals



- Define the term leadership and manager
- Differentiate between your role as a manager and a leader
- Identify key characteristics of effective leaders
- Explore the 5 Levels of Leadership
- Analyze your own leadership style
- Apply leadership strategies to impact your program's continuous improvement

Key Traits Great Leaders

Honest/Integrity

Focus

Passion

Respect

Caring

Compassion

Engagement

Empowering

Flexible

Collaboration

Self-Awareness

Communication

Genuineness

Clarity

Celebration

Confidence

Trustworthy

Open-minded

"Leadership is practiced not so much in words as in attitude and actions."

My Roles and Responsibilities...

What do you do?

Leading People vs Managing Work

Management consists of controlling a group or a set of entities to accomplish a goal.

Leadership refers to an individual's ability to influence, motivate, and enable others to contribute toward organizational success.

Leadership Definition

- 1. Leadership is the ability to convince people to follow a path they have never taken to a place they have never been and, upon finding it to be successful, to do it over and over again.
- 2. Leadership is an influence relationship among leaders and followers who intend real changes that reflect their shared purposes.

3. Leadership is - inspiring others to pursue a common vision with you.

Four Leadership Styles

- Participative or Democratic leaders involve others in goal setting, problem solving, team building, etc., but retains final decision making encourages staff involvement
- Authoritarian or Autocratic provide clear expectations for what needs to be done, when and how directive & controlling
- Laissez-Faire groups or individuals are left responsible for decision-making and problem solving permissive or non-directive
- Situational use various styles for different situations

Leaders must not just see the vision themselves: they must have the ability to get others to see it also.

Wisdom of the Crowd – Building a Learning Culture

Management Principle - You spend majority of your time managing day to day activities instead of being proactive to improve program services.

Leadership Principle – You spend less time managing day to day activities and more time on being proactive in improving program services. By building your staff's capacity and allowing a shared role in program improvement indicatives you gain more buy in from your staff and they take ownership of initiatives.

"People accomplish more together than in isolation; regular, collective dialogue about an agreed upon focus sustains commitment and feeds purpose..."

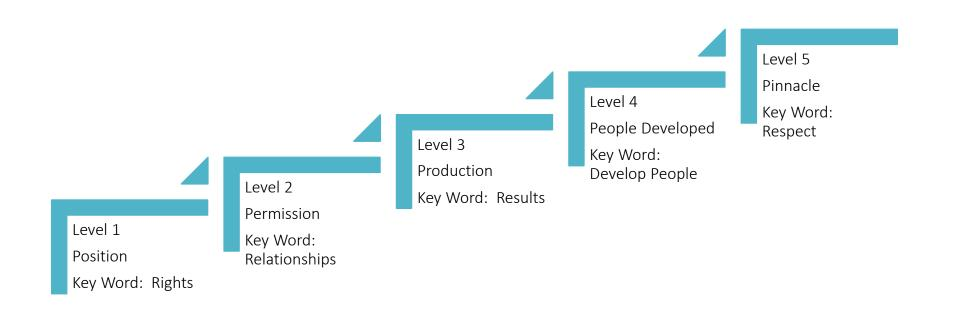
Our Goal

Combine strong, visionary leadership with great management to achieve the best results.

Leadership Formula

- 1. Create a shared vision or plan along with other staff members
- 2. Motivate and inspire your team by allowing them the opportunity to use their knowledge, talents, experiences in creating a plan to address the implementation of the vision/plan.
- 3. Manage the vision/plan along with your team have them create and share the steps to ensure the activity is a success.
- 4. Coaching the Team to build their capacities as leaders.

The 5 Levels of Leadership



Impact on My Behavior

Change comes from WITHIN and everything is on PURPOSE

My Personal Plan of Action

"It isn't sufficient just to want -you've got to ask yourself what you are going to do to get the things you want."

--Richard Rose

Backward Planning Process

My Plan of Action

Beginning with the END IN MIND!

Beginning with the End In Mind

- What am I going to try?
- What are my anticipated outcomes? Why am I going to implement?
- How can using this strategy make a difference in my program performance?
- What are some challenges I may face?

All of us perform better and more willingly when we know why we're doing what we have been told or asked to do. WIIFM

Thank you for all you do to assist your staff to positively impact the quality of their student's lives.



BREAK



15 minutes

AAAAE Update

Kathleen Dorn,

Adult Education Director

Northwest Technical Institute



Bridges Out of Poverty

Monieca West

Federal Program Manager

Arkansas Dept. of Higher Education



15 minutes

Learning Resource Disability Programming

Wendy Bryant

Disability & Online Learning Coordinator

Arkansas Adult Learning Resource Center

Integrated Education and Training

Sarah Yager Program Coordinator

Integrated Education and Training

Programs will provide work-relevant instruction through integrated education and training activities and career pathways.

The purpose of instruction will be <u>education</u> and career advancement.

Refer to 34 CFR §463.34



Integrated Education & Training (IET)

Adult Education & Literacy Activity



Workplace Preparation Activities



Workforce
Training
(specific sector)

Must meet all requirements in subpart D

IET Components:

Adult Education & Literacy Activities

Instruction and education services

- in basic academic skills, including those below a postsecondary level and English language acquisition skills, and
- to increase an individual's ability to achieve a secondary school diploma, transition to postsecondary education and training, and obtain employment.

Refer to 34 CFR §463.30



IET Components: Workplace Preparation Activities

Integrated into the curriculum and taught so as to provide workplace preparation instruction concurrently with adult education & literacy activities.

Must include:

 critical thinking, digital literacy, and selfmanagement skills

IET Components: Workplace Preparation Activities

Must include cont'd:

- competencies in utilizing resources, using information, working with others, understanding systems, and skills to transition and complete postsecondary education/training, or employment; and
- Career Development Facilitator (CDF) on staff to assist students.

IET Components: Workforce Training

May include, but not limited to, the following:

- occupational skills training, including for nontraditional employment;
- on-the-job training;
- incumbent worker training;
- programs combining workplace training with related instruction, including cooperative education programs;

IET Components: Workforce Training

May include, but not limited to, the following cont'd:

- training programs operated by the private sector;
- skill upgrading and retraining;
- entrepreneurial training;
- customized training with a commitment by an employer/group of employers to employ individuals upon completion.

IET Components: Workforce Training

- Involves a partnership with community/regional organizations.
- Instruction and training is contextualized for specific occupations or occupational clusters.
- Local Workforce Development Boards and One-Stop Centers should be consulted to identify indemand occupational clusters.

Refer to Section 134(c)(3)(D) of the WIOA Act

IET: Career Pathways Component

A combination of rigorous and high-quality education, training, and other services that:

- aligns with the skill needs of locally in-demand occupations and industries;
- prepares individuals to be successful in any of a full range of educational options, including apprenticeships;
- includes counseling to support individuals in achieving education and career goals;

IET Career Pathways Component

- includes, as appropriate, integrated educational training;
- organizes education, training, and other services to meet the particular needs of individuals that practically accelerates the educational and career advancement;
- enables individuals to attain a secondary school diploma, and at least 1 recognized postsecondary credential; and
- helps an individual enter or advance within a specific occupation or occupational cluster.

RFP IET- Related Questions

- How will the applicant address employability skills that align with local needs?
- How will the applicant transition students to unsubsidized employment? Include partnerships for each county in the service area.
- How will the applicant transition students to postsecondary education and training? Include partnerships for each county in the service area.
- How will the applicant address integrated education and training (IET*) for students? How will career pathways be determined and utilized? Include partnerships for each county in the service area.
- How will the applicant integrate financial literacy into instruction of all students, include topics and subjects included? How often will the applicant measure progress of students' financial literacy?

At your table, discuss the following questions:

- 1. What components are required in an IET?
- 2. What is the purpose or goal of an IET?
- 3. What is your program's current IET status?

- 4. What are the economic needs in your community/region?
 - a. What training is needed and/or required to fill those needs?
 - b. What training program(s) are available in your community/region? (community college, apprenticeships, OJT, technical institutes, etc...)

- 5. What is your program currently doing that could be part of an IET? What could be developed to be part of an IET?
- 5. Who are the potential partners in your community/region?
 - a. Educational Partners
 - b. Business Partners
 - c. Training Partners

- 7. What considerations would you include in the planning process?
 - a. Cost
 - b. Staff Participation
 - c. Student Participation
 - d. Other?
- 7. What are the next steps and timeline for developing and implementing an IET?

Software Update

Rob Pollan

IT Specialist

Arkansas Adult Learning Resource
Center

SNAP E&T Update

Todd Hunter *Program Advisor - Central Region*

SNAP E&T Update

Phase I:

The following counties will be served beginning October 1, 2017—

Program	County
Russellville School District	Pope & Yell
South Arkansas Community College	Union
Southern Arkansas University-Tech.	Columbia & Ouachita
UA- Hope & Texarkana	Hempstead, Miller, Lafayette &
	Nevada
UA Monticello at McGehee	Ashley, Chicot, Drew & Desha
UA Community College at Morrilton	Faulkner

SNAP E&T Update

Phase II:

The following counties will be served beginning January 1, 2018—

Program	County
Arkansas State University Beebe	Cleburne, White & Woodruff
College of the Ouachitas	Clark, Hot Spring & Grant
UA Community College at Morrilton	Conway, Van Buren & Perry





Day 1





Administrators' Meeting Day 2 September 15, 2017



GED® Update

Dianne Doyle

High School Equivalency Administrator

GED® Testing: Ten Tips for Test Takers

TIP 1

Use data to tell the story and assess areas of strength and of need.




Building Test-Taker Confidence

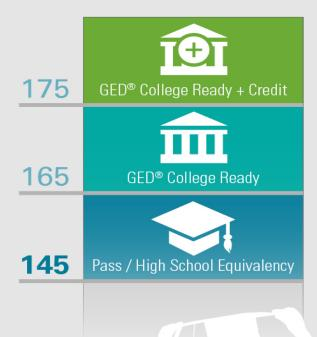
- Test-taker Pass Rate
 - Battery pass rate
 - Content area pass rate
- College Ready and College Ready +Credit
 - % per content area nationally and statewide
- GEDPrep Connect[™] participation
- GEDWorks[™] participation

GED® Performance Levels

BEFORE



NOW



Based on extensive analysis, the new score levels best represent the **full range** of abilities of today's high school graduates.



Performance Level Implementation

- CO C.C. system utilizes both CR and CR + Credit
- Virginia, Georgia C.C., and Rhode Island C.C. use the CR recommendations, as does a number of Oregon colleges
- Kansas and Connecticut systems (including four-year institutions) are currently preparing to implement CR
- Several other state systems are currently in evaluation (IL, TX, etc.)
- Colleges not governed by a system have implemented CR or CR + Credit (e.g. community colleges in KS, Kent State University, colleges in NJ)

TIP 2

PLDs -Stuff to Teach!

Revised 2016 GED® Test Performance Level Descriptors: Level 2 (Pass/High School Equivalency: 145-164)

Reasoning Through Language Arts	Mathematical Reasoning	Spience	Social Studies
Test-takers who score at the Pass level are typically able to demonstrate	Test-takers who score at the Pass level are typically able to demonstrate	Test-takers who score at the Pass level are typically able to demonstrate	Test-takers who score at the Pass level are typically able to demonstrate
		knowledge of and ability with the skills identified in the <u>Below Passing</u> level at	
Cisneros' "Eleven," John Steinbeck's Travals With Charley: In Search of	a satisfactory level as well as the following skills:	a satisfactory level as well as the following skills:	a satisfactory level as well as the following skills:
	Quantitative problem solving with rational numbers		Analyzing and oreating text features in a social studies context
score in this Performance Level are typically able to demonstrate the following saile:	Order fractions and decimals, including on a number line.	information	Identify aspects of a historical document that reveal an author's point of
5015:	 Apply number properties involving multiples and factors at a satisfactor; 	 Understand and explain textual scientific presentations at a satisfactory 	view or purpose at a satisfactory level.
Analyzing and greating text features and technique	level.	level.	 Compare treatments of the same social studies topic in various primary
Order sequences of events in texts at a satisfactory level.	 Simplify numerical expressions with rational exponents at a satisfactory 	 Express scientific information or findings verbally at a satisfactory level. 	and secondary sources, noting discrepancies between and among the
Make inferences about plot/sequence of events, characters/secole.	level.	 Determine the meaning of symbols, terms and phrases as they are 	sources at a satisfactory level.
 Make interences about proceduring of events, characters/people, settings, or ideas in texts at a satisfactory level. 	Identify absolute value of a rational number as its distance from 0 on	used in scientific presentations at a satisfactory level.	Applying social studies concepts to the analysis and construction of
 Analyze relationships within texts, including how events are important in 	the number line and determine the distance between two retional	 Reconcile multiple findings, conclusions, or theories at a satisfactory 	arguments
 Analyze relationships within texts, including now events are important in relation to plot or conflict; how people, ideas, or events are connected. 	numbers on the number line, at a satisfactory level.	level.	Identify the chronological structure of a historical nametive and
developed, or distinguished; how events contribute to theme or relate to	 Perform computations with retional numbers. 	Applying sajentific processes and procedural concepts	sequence steps in a process at a satisfactory level.
key idea; or how a setting or context shapes structure and meaning.	 Compute numerical expressions with squares and square roots of 	Make a prediction based on data or evidence at a satisfactory level.	At a satisfactory level, compare differing sets of ideas related to
 Analyze the roles that details play in complex literary or informational 	positive, retional numbers at a satisfactory level.		political, historical, economic, peographic, or societal contexts; evaluat
texts at a satisfactory level.	 Compute numerical expressions with cubes and cube roots of positive, retional numbers. 	 Identify possible sources of error and after the design of an investigation to ameliorate that error at a satisfactory level. 	the assumptions and implications inherent in differing positions.
 Determine the meaning of words and phrases as they are used in a text, including determining connotative and flowerive meanings from 	Determine when a numerical expression is undefined at a satisfactory	 Identify and interpret independent and dependent variables in scientific 	 Identify instances of bias or propagandizing at a satisfactory level.
contest.	level.	investigations at a satisfactory level.	 Analyze how a historical context shapes an author's point of view at a
Analyze how meaning or tone is affected when one word is replaced.	Solve real-world problems using retional numbers at a satisfactory level	 Understand and apply scientific models, theories and processes at a 	satisfactory level.
with another, at a satisfactory level.	Compute unit rates at a satisfactory level.	setisfactory level.	
 Analyze the impact of specific words, phrases, or figurative language in 	Use scale factors to determine the magnitude of a size change, and	 Design a scientific investigation at a satisfactory level. 	
text, with a focus on an author's intent to convey information or	convert between actual drawings and scale drawings.	 Evaluate whether a conclusion or theory is supported or challenged by 	
construct an argument.	Solve arithmetic and real-world problems involving ratios and	particular data or evidence at a satisfactory level.	
Analyze how a particular sentence, paragraph, chapter, or section fits	proportions a satisfactory level.		
into the overall structure of a text and contributes to the development of	Solve multi-step arithmetic and real-world problems involving percents.	Reasoning quantitatively and interpreting data in scientific contexts	
ideas.	The same and the s	 Apply formulas from scientific theories at a satisfactory level. 	
 Analyze the structural relationship between adjacent sections of text at 	Quantitative problem solving in measurement	 Determine the probability of events at a satisfactory level. 	
a satisfactory level.	Compute the area and perimeter of triangles and rectangles at a	 Use counting and permutations to solve scientific problems at a 	
 Analyze transitional language or signal words and determine how they 	setsfectory level.	satisfactory level.	
refine meaning, emphasize certain ideas, or reinforce an author's	 Determine side lengths of triangles and rectangles when given area or 		
purpose, at a satisfactory level.	perimeter at a satisfactory level.		
 Analyze how the structure of a paragraph, section, or passage shapes 	 Compute the area and circumference of circles. 		
meaning, emphasizes key ideas, or supports an author's purpose.	Determine the redius and diameter of circles when given area or		
 Determine an author's point of view or purpose in texts, at a satisfactory 	circumference.		
level.	Compute the area and perimeter of polygons.		
 Infer an author's implicit as well as explicit purposes based on details in 	Determine side lengths of polygons when given area or perimeter.		
a text, at a satisfactory level.	Compute the area and perimeter of composite floures.		
 Analyze how an author uses rhetorical techniques to advance his or her 	Use the Puthapprean theorem to determine unknown side lengths in a		
point of view or achieve a specific purpose.	fight triangle at a satisfactory level.		
	Compute volume and surface area of rectangular prisms.		
	,		
	 Determine side lengths and height of rectangular prisms when given volume or surface area. 		
(continued on following page)	 Compute volume and surface area of cylinders at a satisfactory level. 		
	(continued on following page)		

GEDtestingservice.com • GED.com



GED® Test: Reasoning Through Language Arts Performance Level Descriptors What Your Score Means: Level 2 - Pass/High School Equivalency

Tesl-fakers who score at this level are bytically able to demonstrate satisfactory proficiency with the skills identified in the Below Plassing level as well as to comprehend and analyze challenging passages similar to Sandar Cisnerios "Eleven", John Steinberks: Travies With Charley, In Search of America, and Donald Mackay's The Building of Marinatian. Tesl-taxers who score in this performance level are bytically able to demonstrate the following skills:

- Order separances of events in lacis at a satisfactory level.
 Make inferences about pitcheapeners of events, chassicateshopings, estings, or ideas in lacis at
 Make inferences about pitcheapeners of events, chassicateshopings, estings, or ideas in lacis at
 Make and Market settlements and the second of the secon
- contribute is theme or master one years, we need the contribute in the contribute of the contribute is an admission of the contribute is the contribute in the contribute is an admission y level. Determine the meaning of words and phrases as they are used in a lest, including determining commodate and figurative meaning from content.

 Adaptive how receiving or those is addicted when one wond in replaced with smother, at a substitution of the contribute is a financial or the contribute in the contribute is a substitution of the contribute in the contribute is a financial or the contribute in the contribute is a substitution of the contr

- Authority well:

 Authority well:

 Authority well:

 Authority has produced of specific wells, planeas, or figurative language in leaf, with a faces on an author is leaf for controlled an argument.

 Authority has been added to the controlled an argument of the controlled and an article controlled and are all controlled and the development of the controlled and are all an articles controlled an article and are all an articles and are all a controlled and are all a controlled and are all an articles and are all a controlled and are all a controlled an articles are all a controlled and are all a controlled and are all a controlled an article and are all a controlled and are all and are all and are all a controlled and are all and are al

1887 and 1890 Training Services* are requires constrained of the Annexes Country Country Services and Country Services (ASS or 1892 Services). The Annexes Country Services (ASS or 1892 Services) and 1892 Services (ASS or 1892 Services). Or and 1892 Services (ASS or 1892 Services). Or and 1892 Services (ASS or 1892 Services).

GED® Test: Mathematical Reasoning Performance Level Descriptors What Your Score Means: Level 2 -Pass/High School Equivalency

Test-takers who score at this level typically have a satisfactory proficiency in demonstrating skills in the following categories: number sense and computation, geometric measurement, data analysis and statistics, and algebraic expressions and functions.

Test-takers are generally able to demonstrate knowledge of and ability with the skills identified in the Below Passing level at a satisfactory level as well as the following skills:

Quantitative Problem Solving with Rational Numbers

- · Order fractions and decimals, including on a number line
- · Apply number properties involving multiples and factors at a satisfactory level
- . Simplify numerical expressions with rational exponents at a satisfactory level
- . Identify absolute value of a rational number as its distance from 0 on the number line and determine the distance between two rational numbers on the number line, at a satisfactory level
- · Perform computations with rational numbers . Compute numerical expressions with squares and square roots of positive irational numbers at
- a satisfactory level
- Compute numerical expressions with cubes and cube roots of positive, rational numbers
- Determine when a numerical expression is undefined at a satisfactory level
- . Solve real-world problems using rational numbers at a satisfactory level
- · Compute unit rates at a satisfactory level
- Use scale factors to determine the magnitude of a size change, and convert between actual
- drawings and scale drawings.
- . Solve arithmetic and real-world problems involving ratios and proportions a satisfactory level

. Solve multi-step arithmetic and real-world problems involving percents

Quantitative Problem Solving in Measurement


- . Compute the area and perimeter of triangles and rectangles at a satisfactory level
- Determine side lengths of triangles and rectangles when given area or perimeter at a satisfactory level
- Determine the radius and diameter of circles when given area or circumference

Compute the area and perimeter of polynoms

GEDtestingservice.com - GED.com

ODD "and ODD Techniq Sentius" are registered trademarks of the American Council on Education. They may not be used or reproduced efficial the express written permission of ACE, or ODD Techniq Sentius. The ODD" and ODD Techniq Sential Sentials are adminishered by ODD Techniq Sentius LCC under Sentem than the American Council on Education. Completing ODD Techniq Sentius LCC. All rights reserved.





From PLDs to HIIs to Relationships

Performance Level Implementation

- High Impact Indicators https://www.gedtestingservic e.com/uploads/files/38c313c 646bfdb3afbbffb6330ddf209. pdf
- Relationships Between the High Impact Indicators and Other Indicators

https://www.gedtestingservic e.com/uploads/files/10e886ff 3d5a3931ef5581367f4cfd15. pd



GED


High Impact Indicators

All of the indicators listed in the GED® Assessment Target indicators describe the critical thinking skills essential to test-taken success in college, career training, and the workforce. However, those we are highlighting in the High Impact Indicators may be useful for educators to emphasize in their instruction.

We selected the following skills as High Impact Indicators because

- They represent particular foundational skills that are the basis for the development of other skills covered in the GED⁶ Assessment Targets and have broad usefulness that can be applied in multiple contexts
- They are a good fit for classroom instruction because they are not complicated but are important for students to know

While focused classroom instruction on these High Impact Indicators may quickly and positively impact your students' test performance, educators should note that the High Impact Indicators are not more important than the rest of the indicators. Proficiency with all of the indicators is essential for test-takers to perform well on the GED



that is required to solve a nathway, based on previous



Where to Find More on MTPV


- Go to the GEDTS Webinar
 Archive http://www.gedtestingservic-e.com/educators/exploring-the-2014-ged-test-webinar-archive
- Click Making Math Thinking Processes Visible
- Click Thinking Strategies for Crafting Constructed Responses (Parts 1 and 2)
- Access PowerPoints and Guides



TIP 5

It's All About Evidence,

but first . . .



Where to Access More Strategies on Analyzing and Evaluating Evidence



Tuesdays for Teachers

 Thinking Strategies for Crafting Constructed Responses (Part 1) (May 24, 2016)

http://www.gedtestingservice.com/edu cators/thinkingstrategiesforconstructedr esponsepart1

 Thinking Strategies for Crafting Constructed Responses: One Step at a Time - Part 2 (June 2016)

http://www.gedtestingservice.com/edu cators/thinkingstrategiesconstructedres ponsepart2

TIP 6 Performance Level Implementation

Teach students how to mathematically reason and use different heuristics to solve problems



Where to Access More Information on Problem Solving



Making Mathematical Thinking Processes Visible

A Webinar from the GED Testing Service®

Bonnie Goonen and Susan Pittman

Tuesdays for Teachers - April 26, 2016

GED" and GED Testing Service" are registered trademarks of the American Council on Education. Used under license Copyright © 2016 GED Testing Service LLC. All rights reserved. Making Mathematical Thinking Processes Visible (Tuesdays for Teachers - April 26, 2016) http://www.gedtestingservice.com/educators/m akingmaththinkingvisible

Heuristics
Graphic Organizers
Websites
More . . .

TIP 7


Teach Close Reading Strategies



Where to Access More Strategies on Close Reading

Tuesdays for Teachers

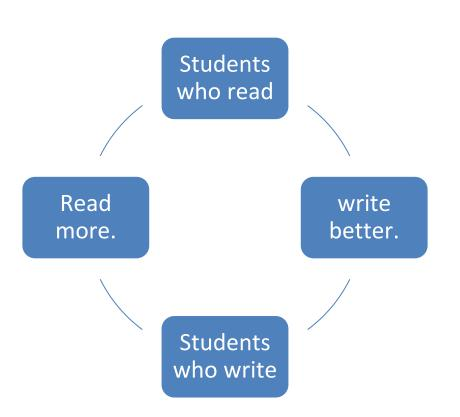
- Close Reading: A Key to Teaching Constructed Response (May 26, 2015)
 - http://www.gedtestingservice.co m/educators/exploring-the-2014ged-test-webinar-archive
- Mathematical Reasoning (March 24-26, 2015)
 - http://www.gedtestingservice.co m/ educators/tftwebinarmathematical reasoning



Tip 8


Incorporate reading and writing into every classroom, every day

Link Between Reading and Writing



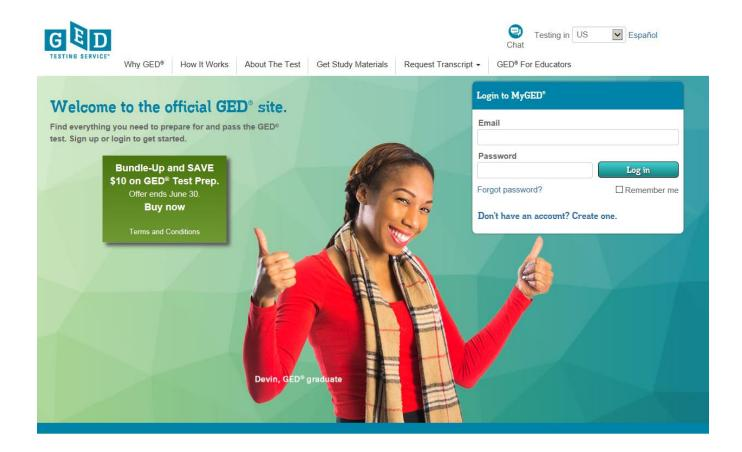
Reading strategies should lead to writing. Writing strategies should encourage further reading.

TIP 9



Share test taking strategies and tips with students

Set up their account with GED.com



We're glad you're here!

Explore the Dashboard











Deborah Faucette -

Español

Dashboard

About the Test

Study

Test Tips

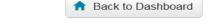
Where to Test

Schedule Test

My Scores

College & Careers

College & Careers



Your PathSource Hub



Access now to take your free career assessment and watch videos of real people in real jobs



Training

Not all jobs require a college degree. Learn more about the highest paying jobs for high school credential holders and get connected to the training you need.

- Education training
- > 40 highest paying jobs without a bachelor's degree
- Certifications
- Apprenticeships
- > Short-term training



College

Is college the next step for you? Feel confident with information about how to choose and apply to a college. Need help paying for it? Use the resources below to learn about financing your future.

- Find a college
- > Apply to college
- Pav for College



Career & Salaries

Start your career now. Assess your skills, pick a career path, and get help applying for a job.

- > Find a job in your area
- > Resume Help
- Cover Letter Help
- > Interview help
- > LinkedIn Instructions
- Showcase your success

Pre-Test Preparation

- Practice, Practice
 - Test-taking is not a natural part of their everyday routine, so a "refresher" is needed
- There should be no "surprises" when they test in each content area Practice, Practice, Practice
 - Test-taking is not a natural part of their everyday routine, so a "refresher" is needed

Use Free Resources at http://gedtestingservice.com/educators/tutorials

TUTORIALS FOR THE 2014 GED® TEST (ALL UNITED STATES TEST-TAKERS)

The following tutorials are designed to walk you through the registration and scheduling process for the 2014 GED® test. Then you can view a tutorial that gives you an inside look at the GED® test on computer.

Now that you've scheduled a test, learn more about the GED® test on computer and see what a real version of the test will look like. This tutorial will help you learn how to answer test questions on a computer. Click through the tutorial and prepare for your GED® test on computer.

Practice for the Test on Your Own Computer

- 2014 Computer-Based Test Tutorial (View Online Now)
 - (Download and View Later) Click here to download Adobe AIR.
- 2014 Computer-Based Test Tutorial in Spanish (View Online Now)
 - (Download and View Later) Click here to download Adobe AIR.

Standalone Calculator Tutorial

- 2014 Standalone Calculator Tutorial (View Online Now)
 - (Download and View Later) Click here to download Adobe AIR.
- 2014 Standalone Calculator Tutorial in Spanish (View Online Now)
 - (Download and View Later) Click here to download Adobe AIR.

Test Day Resources

- Free Practice Test
 - Become familiar with the "look and feel" of test items
- GED Ready[®]
 - ½ length practice test
 - Valuable feedback for test preparation

Test Taking Tips

Time Management

Content Area	Time	Number Sections
RLA	150 minutes	3
Math	115 minutes	2
Social Studies	70 minutes	1
Science	90 minutes	1

- Test item arrangement includes random placement
 - items and
 - item difficulty
- Familiarity with Technology-enhanced item types

Test-Taking Tips Across Content Areas

- Read the questions first and identify helpful hints
- Predict an answer BEFORE you look at the answer choices
- Use annotation tools
- Answer every question, but start with those that are familiar to you

Test-Taking Tips Across Content Areas

Remember...

- The GED[®] test assesses different levels of skills.
- Some questions will be more difficult, so flag those questions so that you are not taking too much time trying to "figure them out."
- Students are not penalized for incorrect answers, so select an answer for each question

Test-Taking Tips For Math

- Tackle problems in three waves
 - Do problems that are easily and quickly completed
 - Go back to problems that will take a little longer
 - Save the most challenging problems for last
- Use close reading skills to determine what the word problems is asking
- Take advantage of the erasable whiteboards
- Check answers carefully

Test-Taking Tips for Social Studies

- Remind students to read closely and carefully, especially primary sources
- Examine graphics closely
- Use calculator for data and statistics items

Test-Taking Tips for RLA CR

- **Always** complete the constructed response! (You cannot use the 45 minutes provided for any other part of the test.)
- Closely read the prompt and source texts, analyzing and evaluating the evidence before determining your claim.
- Use the writing routines to draft an effective response.
- Practice using the highlighting tool and the erasable note boards for planning.
- Plan your time
 - Use the entire 45 minutes to write your response
 - Spend 10-15 minutes for reading and planning
 - Save 4-5 minutes to proofread your response

Test-Taking Tips for Science SA

- Provide students with opportunities to read science-based materials
- Focus on the prompt and what students are being asked to do
- Help students understand the scientific method
- Save the short answer items for last so they can focus on them more closely

Post-test Tips

- For successful test-takers
 - Review Score Report

- For those who will need to re-take the test
 - Review the Score Report
 - Share the Score Report with Adult Educators

Tutorials

- Ensures no surprises on test day
- Opportunity to practice and build skills
- Familiarity can lead to better performance



Tutorials

Make sure you and your students are familiar with the technology and tools behind the 2014 GED® test with these helpful tutorials.

TUTORIALS FOR THE 2014 GED® TEST (ALL UNITED STATES TEST-TAKERS)

The following tutorials are designed to walk you through the registration and scheduling process for the 2014 GED® test. Then you can view a tutorial that gives you an inside look at the GED® test on computer.

Now that you've scheduled a test, learn more about the GED® test on computer and see what a real version of the test will look like. This tutorial will help you learn how to answer test questions on a computer. Click through the tutorial and prepare for your GED® test on computer.

Practice for the Test on Your Own Computer

- 2014 Computer-Based Test Tutorial (View Online Now)
 - . (Download and View Later) Click here to download Adobe AIR.
- 2014 Computer-Based Test Tutorial in Spanish (View Online Now)
 - . (Download and View Later) Click here to download Adobe AIR.

Standalone Calculator Tutorial

- · 2014 Standalone Calculator Tutorial (View Online Now)
 - . (Download and View Later) Click here to download Adobe AIR.
- 2014 Standalone Calculator Tutorial in Spanish (View Online Now)
 - . (Download and View Later) Click here to download Adobe AIR.
- (Download and view Later) Unick here to download Adobe Att
- 2014 Standalone Calculator Tutorial in Spanish (View Online Nov
- (Download and View Later) Click here to download Adobe Alt

2014 Standalone Calculator Tutorial (View Online Now)



TIP 10

 Stay Current - Sign up for InSession, be the "first" to know

75 C

Source

Communications@GEDTestingService.com

AACAE Update

Regina Olson

Adult Education Director

Arkansas Tech University-Ozark

Adult Ed Advisory Council Update

Bill Ritter

Adult Education Director

National Park College

NRS Update

Bridget Criner

Associate Director

Updates in WIOA Accountability

Effective July 1, 2017

Objectives

- Review key terms and definitions.
- Provide updates and clarifications to performance reporting requirements.
- Understand current Federal Tables 4 and 5.



Periods of Participation and Assessments

Period of Participation (PoP)

- The period of time an individual receives services from an adult education provider (must include a minimum of 12 contact hours).
 - A PoP begins on the first date of services provided.
 - A PoP ends when an individual has not received or has no scheduled services for 90 days.
 - Determination cannot be made until 90 days have passed.
 - The end date of a PoP is the last date of service.

Period of Participation (PoP)

- A second/third PoP begins when an an individual receives at least 12 hours of services from an adult education provider after the previous PoP ended.
- A PoP does <u>not</u> end when a program year ends.



Updates and Clarifications

PoPs and Assessments:

- Review procedures.
- Carry over across PoPs and program years.
- Implications regarding PoPs.
- Pretests and posttest gains.

PoP: Follow-Up Indicators Example

Program Exit Program Entry/ Reentry (90 days since last service) PoP PoP 12+ Contact 12+ Contact Hours Hours Follow-up Follow-up must occur for PY 2017 exit-based indicators. must occur for PY 2016 exit-based indicators.

Jun 30th

Jul 1st

PY 2016

Iul 1st

Jun 30th

PY 2017

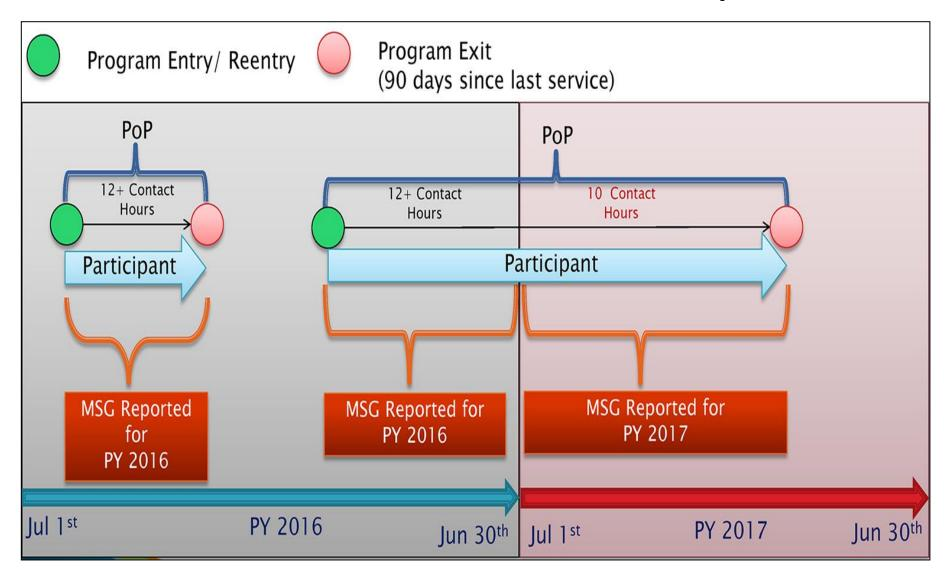
PoP: Participant Status

- 1. An individual becomes a participant once s/he has attained 12 hours of instruction within a period of participation (PoP).
- 2. Participant status is retained until an exit occurs (90 days or no scheduled services).
- 3. Individuals must achieve participant status(12 hours) each time a new PoP begins.

PoP: Participant Status (cont'd)

- 4. Participants who remain continuously enrolled across multiple program years do not need to re-qualify as a participant in new program years (Rollover Students).
- 5. Measurable Skill Gain (MSG) is reported at least once for every participant per program year.

PoP: MSG Indicator Example



Update: Reporting MSG in a Prior PoP

To avoid PoPs impacting proper assessment practices, clarifications have been made.

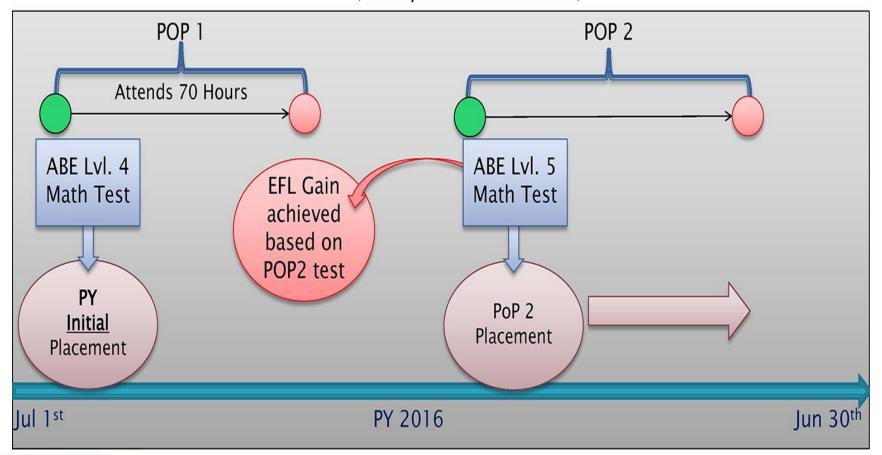
- Educational Functioning Level (EFL) placement may be carried over from a previous PoP, if the assessment is within the same program year.
- EFL gain via post-testing may be achieved in a PoP based on post-testing in a subsequent PoP, assuming the assessment is valid.

Reporting MSG in Prior PoP: Requirements

- In order to apply MSG across PoPs via pre-/post-testing:
 - The participant must have sufficient hours to posttest according to state policy and test guidelines from either PoP1 or combined PoP1+PoP2.
 - The PoPs must be in the same program year.
 - MSG cannot be retroactively applied to a prior program year.

Reporting MSG in a Prior PoP Scenario 1

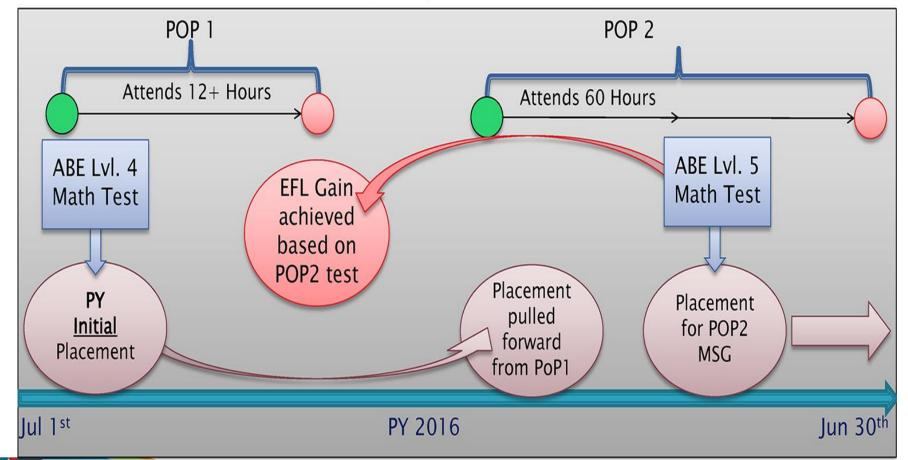
Program Entry/ Reentry (90 days since last service)



Reporting MSG in a Prior PoP Scenario 2

Program Entry/ Reentry

Program Exit (90 days since last service)



ASSESSMENT: PLACEMENT AND EFL GAIN

Assessment and EFL

- •Initial placement for the program year is set using the lowest subject area of pre-tests given.
- •All participant data reported on NRS Table 4 will be reported on the row of the initial placement for a given **Program Year.**
 - —Only columns I and J will be updated on NRS Table 4 for PoPs 2+.
 - -Column C has total attendance hours for <u>all</u> PoPs.



2016-17 Performance

- •16,372 Participants
- 43% made a MSG (Table 4 Average)
 - -Met Benchmarks in ABE Level 4 & 5 only
- •183 students (1%) had more than 1 PoP
 - -68 students made a gain in their 1st PoP
 - -65 students made a MSG in their 2nd PoP

Assessment:

Changing How EFL Gains Can Be Made



Under WIA

EFL gain was measured with a posttest in the subject area in which the participant was initially placed.

Under WIOA

Measurable Skill Gain via EFL gain may be measured with a posttest in **any** subject area in which a participant was pre-tested.

Assessment and EFL Gain: Example

Initial Placement Jim enrolls and pretests at the ABE Level 4 in Math and ABE Level 5 in Reading and Language.



Jim posttests and does not make gain in Math. However, Jim does make a gain in Reading to Level 6. Although Reading was not the subject area for initial placement, Jim is still credited with a MSG.

Reporting Gain on NRS Table 4:

Jim's Example

Since Jim was initially placed at ABE Level 4 based on his Math pre-test score, all of his data would be reported on the ABE Level 4 row for NRS Table 4.

- Assume Jim took a post-test, made an EFL gain, and exited the program. (PoP1)
- Assume Jim returned to the program and completed a secondary credential after reentering the program. (PoP2)

Entering Educational Functioning Level	Total Number Enrolled	Total Attendance Hours for all participants	educational	attained a secondary school	Before Achieving Measurable	in Program without	Measurable	number of	Periods of Participation	Percentage of Periods of Participation with Measurable Skill Gains
(A)	(B)	(C)	(D)	(E)	(F)	(G)	(H)	(I)	(J)	(K)
ABE Level 4	1	152	0	1	0	0	100%	2	2	100%
ABE Level 5										

Guiding Questions

At your table, discuss <u>one</u> of the following questions:

- How might the changes discussed affect program practice? Positively or negatively? Why?
- Do you have concerns about accurate testing or misuse of tests? What are they and why?
- What affect might the changes have on data collection or data systems? On performance?

Questions?



Follow-up Measures

Table 5

Follow-up Measures: Employment

•Participants, who are separated, will be data matched for employment in the 2nd and 4th Quarters after exit.

•If a student has more than PoP, each PoP will be data matched.

Follow-up Measures: Employment

- For example, Jim's PoP1 is July 1- September 20, 2017 and his PoP2 is February 1- May 31, 2018.
 - •Employment for PoP1 will be checked in 2017-18 Quarter 3 and 2018-19 Quarter 2.
 - •Employment for PoP2 will be checked in 2018-19 Quarter 2 and 2018-19 Quarter 4.

Follow-up Measures: Median Earnings

- Collection and Reporting procedures are being developed by OCTAE.
- Median Earnings will be data matched only once per participant who has exited during the program year.
 - 2nd Quarter after exit

Follow-up Measures: GED® and

- Participants who obtain a GED® <u>AND</u> enroll in Postsecondary Education or Training.
- •Participants who obtain a GED® <u>AND</u> gain employment within one year of exit.
- •Participants that entered the program year without a secondary diploma/equivalent and were at a 9.0 grade level upon entry of the program year.

Follow-up Measures: GED® and

•Participants who entered the program year without a secondary diploma/equivalent and were at a 9.0 grade level upon entry of the program year will be eligible for this follow up measure.

Follow-up Measures: Post Secondary Credential Attainment

- Participants who attain a state-recognized postsecondary credential while enrolled or within one year of exiting the reportable program year.
- Participants who exited and were co-enrolled in a post-secondary training program (including an IET) will be eligible for this follow up measure.

Credential Attainment Indicator-Calculations

Numerator

Participants who obtained a secondary school diploma or its recognized equivalent during the program or within one year after exit <u>and</u> who were employed or in an education or training program leading to a recognized postsecondary credential within one year after exit.

Participants who obtained a recognized postsecondary credential during the program or within one year after exit.

Secondary

Postsecondary

Secondary

Participants without a secondary school diploma or its recognized equivalent who were in a secondary education program at or above the 9th grade level and who exited from the program.

Denominator

Postsecondary

Participants who were co-enrolled in a postsecondary education or training program that leads to a credential and who exited from the program.

Follow-up Measures: Effectiveness in Serving Employers

- •Total number of establishments* that received or are continuing to receive a service or other assistance during the reporting period.
- Collection and Reporting procedures are being developed by OCTAE.

*defined by the Bureau of Labor Statistics (BLS) Quarterly Census of Earnings and Waged program (QCEW)

Federal Table Updates

Table 3 Updates

- Integrated Education and Training Program has been added as a subgroup to ABE, ASE and ELA (formerly ESL)
- Integrated English Literacy and Civics Education (IEL/CE) has been added
 - —IET is also a subgroup for IEL/CE

Table 3 Updates

Program	16-18	19-24	45-54	55-59	60+	Total
Adult Basic Education						
Integrated Education & Training Program						
Adult Secondary Education						
Integrated Education & Training Program						
English Language Acquisition						
Integrated Education & Training Program						
Integrated English Literacy and Civics Education						
Integrated Education & Training Program						
Total						

Table 4 Updates

- Columns have been added
 - —to reflect EFL Gain and HSE separately
 - —to account for PoPs

Refer to Table 4 Handout

Table 5 Updates

- Updated Follow up Measures
- •Will not be available until after 2017-18 program year

Tables 4C and 5A Updates

Participant data for all PoPs are included on distance education tables, if the participant meets the distance education criteria* during any PoP during the program year.

*A participant must receive **51%** of her/his hours from distance learning resources.



Assessment Policy & LACES Updates

Sarah Yager Program Coordinator

Updates to the Assessment Policy

2017-18



Assessment Expirations

- Previous Policy
 - Assessments older than 180 days are no longer valid
- Updated Policy
 - Assessments are valid for one program year from the date given
 - Exception: rollover assessments between program years cannot be older than 90 days

TABE CLAS-E Updates

- Participants may be administered 1-4 of the subject areas in any combination.
 - Each subject area can be an opportunity for multiple gains.
 - The lowest subject area sets the entering EFL for the PY.
 - An EFL gain in any of the subject areas will show a gain on Table 4.

Early Post-Testing Waiver

- A Program may request early post –testing by completing a waiver under the following circumstances:
 - 1. A participant is moving/leaving the program before accumulating enough hours to post-test.
 - 2. Participants in a workplace class will not accumulate enough attendance hours to post-test.
 - Must be pre-approved <u>before</u> the class begins.

Early Post-Testing Waiver

- Submit the completed waiver to adulted@arkansas.gov
- The request will be reviewed by Dr. Miles,
 Bridget Criner, Sarah Yager, and/or Program Advisor.
- You will be notified of approval or disapproval in a timely manner.

LACES Updates

LACES

- Launched August 1, 2017
- Director Training and 5 Regional trainings
- 6,000+ student have been entered
- Follow-up training will be provided by LiteracyPro
 - December 4th/5th (attend only <u>one</u> session)
 - Director + 1 Staff (limited space)
 - In-depth training on reports and searches

LACES and WAGE™

- Entering the WAGE™ assessment in LACES
- In the student record, choose "Outcome" tab
- "Add new record"
 - Complete Goal Record
 - Date Set/Met
 - Status: Unmet, Met, Active, etc.
 - Goal
 - Type of WAGE™ certificate
 - Additional Details: Certificate Number

Utilizing LACES

- Dashboard
- Views
- Searches
- Choice Lists
 - Student Keywords
 - Class

Break



Funding Formula

Bridget Criner

Associate Director

Funding Reminders

 Data from 2017-18 PY will be used in determining funding for the 2019-20 PY.

- Data from 2016-17 will be not be used with two exceptions:
 - Contact Hours will be part of the 3- years average
 - Multiple Gains will be part of the 3-year average.

New Funding Formula

- A committee, which included Adult Education and Literacy Directors along with State staff, developed an updated funding formula.
- The updated formula addresses the new WIOA accountability measures and create a more performance-based formula.
- The funding formula address GAE and D&E funds only.

New Funding Formula

- After committee approval, the funding formula was presented to the Career Education Board and approved.
- The proposed formula was submitted to the legislators and open to public comment for 30 days.
- After the public comment period and all comments addressed, the formula was approved.

ABE Funds

- For 2017-18, ABE funds were redistributed based on county literacy rates (American Community Survey).
- Provides set "base" funding for each county.
- For multi-county programs, ABE funds should be used in each county based on county needs (i.e. literacy rates).

GAE Funds

- 100% Performance Based.
- Six measurements are included based on federal and state measurements.
- Programs will not be award in excess of \$950,000 of total state funding (ABE & GAE combined).

GAE Funding

1. Meet Educational 0-11 points **Functioning Level** 1 point for each EFL benchmark met or exceeded (EFL) Benchmarks 2. Multiple 3- year Average Measurable Skill (Includes multiple EFL gains and secondary diploma or equivalent) Gains

GAE Funding

3. Job Readiness Certificates	0-1 point (Maximum 4 points) Each State recognized and approved job readiness certificate (may include WAGE™ certificates, CRC)		
4. Employment	0-2 points Enter Employment in the 2 nd and 4 th Quarter after exit		

GAE Funding

5. High School Equivalency	O-2 points Obtain a high school equivalency diploma
6. Post-Secondary	O-2 points Enter a post-secondary institution/program within 1 year of exit

- Federal Funds
- 70% Need- Based
- 30% Performance- Based
 - Table 4 average
 - Program Operations (Risk Assessment)

Need-Based Funding

1. Enrollment	3-year average Number of participants
2. Contact Hours	3-year average Number of contact hours with participants

Performance-Based Funding

3. Risk Assessment

Reporting: Completing and submitting reports on time

(Quarterl, Financial, Monthly Expenditure)

Benchmarks: Meeting Federal benchmarks

Financial Management: findings and ability to close CAPs Program Management: findings and ability to close CAPs

Budgets

Performance-Based Funding

3. Risk
Assessment

Reporting: Completing and submitting reports on time (i.e. Quarterly, Financial, Monthly Expenditure)

Benchmarks: Meeting Federal

benchmarks

Financial Management: findings and

ability to close CAPs

Program Management: findings and

ability to close CAPs

Budgets

Performance-Based Funding

3.	Risk
As	sessment

Scores

90-100%	5 Points
80-89%	4 Points
70-79%	3 Points
60-69%	2 Points
50-59%	1 Point
49% and below	0 Points

Performance-Based Funding

4. Table 4 Average

Point System

Under Benchmark	1 Point
Met Benchmark	2 Points
Exceeded Benchmark by 1-3%	+1 Point
Exceeded Benchmark by 4-6%	+2 Points
Exceeded Benchmark by 7+%	+3 Points

Distance Learning Policy Update

Cara Summerfield

Program Advisor - NE Region/
Distance Education Coordinator

Jana Jenkins Program Advisor - SE Region



What is Distance Learning?

Distance education is a formal learning activity where students and instructors are separated by geography, time or both for the majority of the instructional period.

NRS Distance Learning Policy

- 1. For NRS reporting, programs must designate the student as either a distance education student or traditional classroom learner.
- 2. The Arkansas model for distance education is a blended one that combines distance learning with limited face-to-face interaction.
- 3. Intake, orientation, pre-test and post-tests will occur in a face-to-face setting.

NRS Distance Learning Policy Cont..

- 4. Distance education may also include face-to-face contact to provide additional support for the student.
- 5. Instructors must assign work and set timelines for completion of assignments during a face-to-face meeting with the student or through communication via media.
- 6. Distance education students must have at least 12 contact hours (face-to-face) to be counted for federal reporting.

What Does This Mean For You?

Increased Enrollments

Increased Gains



 Happier Students – Which Means Retention and Referrals

Comparison of Distance Learners with Traditional Learners in Over the Past 3 Years

Distance Learners (Table 4C in AERIS)

Year	Enrolled	Completed Level	Completed Level and Advanced	% Completed Level	Total Enrolled Attendance Hours	Retention
2014-2015	1,260	609	574	48%	120,294	83%
2015-2016	1,349	690	641	51%	151,771	92%
2016-2017	135	57	=====	54%	11,308	55%

Traditional Learners (Table 4 in AERIS)

Year	Enrolled	Completed Level	Completed Level and Advanced	% Completed Level	Total Enrolled Attendance Hours	Retention
2014-2015	16,872	6,813	6,139	40%	1,282,225	61%
2015-2016	17,125	6,751	5,946	39%	1,272,596	65%
2016-2017	16,372	5,035	=====	43%	1,138,006	43%

Programs Participating in Distance Learning

Arkansas Baptist College

Arkansas Northeastern College

ASU Mid South

ASU Newport

ATU Ozark

College of the Ouachitas

Fayetteville SD

Little Rock School District

Lonoke SD

Northwest Arkansas CC

Ozarka College

UA Phillips Community College

Pulaski County SSD

University of Arkansas Pulaski Tech

UA Rich Mountain

SEARK

South Arkansas Community College

University of Arkansas CC Batesville

University of Arkansas Hope

&Texarkana

There are 19 programs currently using distance education as an instructional tool.



DL Delivery

Distance learning materials are delivered by proxy through a variety of media including, but not limited to:


- Print
- Audio recording
- Videotape
- Broadcasts
- Computer software
- Web-based programs
- Other online technology



Qualifications of Provider

Only licensed instructors are permitted to teach distance learning courses.





Teacher Role

- Teachers support distance learners through communication via:
 - Mail
 - Telephone
 - E-mail
 - Face-to-face meetings on-site
 - or online technologies and software

Technology Competencies for DL Instructors

Demonstrated skills with technology use

Regular access to computer technology

Have an email account

Personal Competencies

- Motivated
- Time management and organizational skills
- Telephone and Internet access
- Navigation using technology
- Self-direction
- Network of support
- ** Students must successfully pass the distance learning survey, and complete a distance learning agreement before being admitted into distance learning classes.

Student Requirements


- 1. There is no minimum grade level; however, the curriculum should be appropriate for the student's educational function level.
- 2. Maintain a minimum of 15 hours monthly-ensure hours of online and face-to face instruction.
- 3. Maintain contact weekly.
- 4. Students who are 16-17 may participate as long as all requirements in the Arkansas Adult Education Program Policies are met.

Assessment & Reporting

All pre-test and post-test procedures, including **proctoring**, **site**, and **administration**, must **adhere** to the current Arkansas NRS for Adult Education Guidelines.

The First 12 hours of DL

The first 12 hours of a student entering into DL must be Face-to Face.



Hours can include...

- Student Intake
- SLP
- TABE Testing
- Student Orientation
 - Curriculum
 - Hours
 - Expectations

Distance Education Reporting

- Distance Education Programs shall be required to participate in:
 - Statewide evaluation activities
 - Instructor training
 - Technical assistance sessions
 - Site visits
 - Other data collection activities to be conducted by the Adult Education Division,
 AALRC and Project IDEAL staff.

Resources

- Only resources listed on the Arkansas Adult Education Distance Education Instructional Hours Rubric shall be used for distance education purposes.
- Credit of proxy hours shall follow the rubric guidelines for instructional hours awarded.
- CCR alignment.

CAUTION

- Proxy hours can be counted towards instructional time even if instruction occurs onsite. However, student cannot receive proxy hours while simultaneously in a face-to-face class.
- This work must be completed independently by learners.



State Funded Platforms

- AZTEC
- Teknimedia
- Telephone Doctor (Service Skills)
- Rosetta Stone













Career Coach Utilization

Kim Freeman

Program Specialist

Jon Lee Program Advisor - SW Region

PREPARING OUR STUDENTS TO BECOME CAREER READY!

Career Coach (CDFs) Utilization



Career Coach (CDF'S) Roles & Expectations

- Career Planning
 - Guidance
- Expectations
 - College & Career Related Services
 - Employment Training, Post Secondary Education/Training, Life Skills, and Financial Literacy
- Transition
 - Workforce, Post-Secondary Education/Training,
 Apprenticeship, or Career Pathway

College and Career Coaches' Role

Career Development Facilitators' Role

Career Education

- Assist students with career planning from start to finish or from the beginning to the end while the student is in the program.
- Assist students with transitioning into the workforce, post-secondary education/training, apprenticeships, or career pathway.



College and Career Readiness

CDFs and Career Coaches can offer workshops and training on college and career readiness. Topics can include:

- ➤ Goal Setting
- ➤ Job Search Skills
- ➤ Post-secondary Options & Financial Aid
- ➤ Resume Writing
- ➤ Dress for Success
- ➤ Mock Interviews
- > Financial Management

Students must feel engaged during workshops. Be **interactive** with workshops! For example: <u>Kahoot</u>!


To What Degree?

Post-secondary: Education and Training!

- ➤ Not interested in college? Students have other options!
 - WAGE™ (Workforce Alliance for Growth in the Economy)
 - Work readiness, employability, and computer skills!
 - Apprenticeships
 - Hands-on experience, paid training earn while you learn!
 - O Possibility for full-time position!
 - O Arkansas Apprenticeships!
 - CRC (Career Readiness Certification)
 - Credential that demonstrates workplace skills!

Career Planning/Mapping & Goal Setting

The Career Coach or CDF and the student will work together to devise a plan that will allow him/her to reach their goals.





While Working on their GED[®] Students must have a <u>plan</u> for success!

- ➤ What are their interests? What are their skills?
 - ➤ Students can help themselves with tools such as the O*NET Interest Profiler!
- ➤Interested in college or workforce? Take care of business on the front end!
 - Financial Aid (<u>FAFSA</u>, <u>scholarships</u>, <u>etc</u>.)
 - O What do they want to study?
 - O Admissions and enrollment!

Plan of Action/Checklist

College

- Determine POS
- Research college/university
- Schedule Tour
- Meet with Career Coach
- Complete FAFSA
- College Admissions

Workforce

- Create resume
- Create cover letter
- Create reference page
- Complete sample application
- Job Search
- Research the company
- Mock interview
- Job Interview

Now Hiring

Prepare for the job search!

- ➤If education or training does not interest or benefit the student, what kind of career would best suit them?
 - ➤ How are they going to search for the job?
 - ➤ Do they have a resume that highlights their skills, work experience, and education?
 - ➤ Are they confident with their interview skills?
 - ➤ Mock interviews provide students with valuable practice!

Questions and Comments

Jon Lee
Career Development Program Advisor
Arkansas Department of Career Education
(501) 682-1975

jon.lee@arkansas.gov

Kim Freeman
Program Specialist
Arkansas Department of Career Education
(501) 414-2828

kimberly.freeman@arkansas.gov



Personal Activity Reports (PARs)

Lorna Claudio

Chief Financial Officer

Curriculum & Instruction Standards

Brenda Baxter

Program Advisor - NW Region

Jana Jenkins

Program Advisor - SE Region

College and Career Readiness (CCR)Standards for Adult Education

Arkansas Adult Education Division



- 1. To understand what a is standard and how to read it or them.
- 2. To understand what curriculum means and it's importance to classes and managed enrollment.
- 3. To understand the importance of a syllabus.
- 4. To understand LINCS.
- 5. To understand outcome based curriculum.
- 6. To understand the curriculum plan and timeline for the 2017-2018 program year.

What is a Standard?

Professional Definition

The educational requirements in each subject area, at each grade level, that students are expected to learn, and teachers are expected to teach.

Simple Definition

Expected Learning target!



What is a Curriculum?

- A <u>curriculum</u> is the lessons and academic content taught in a school or in a specific course or program.
- A <u>curriculum</u> sets standards, goals and learning outcomes that enable teachers to judge whether or not students are able to move onto the next level.

Importance of Curriculum

- Helps teachers to deliver an effective and quality education.
- Provides teachers, students, administrators and community stakeholders with a measurable plan and structure for delivering a quality education.
- Identifies the learning outcomes, standards and core competencies that students must demonstrate before advancing to the next level.

Cont...Importance of Curriculum

- Teachers play a key role in developing, implementing, assessing and modifying the curriculum.
- An evidenced-based curriculum acts as a road map for teachers and students to follow on the path to academic success.

Managed Enrollment

75% of your classes should be Managed Enrollment Courses.

These classes should align with the curriculum.

Curriculum Should Tie into SLP

Curriculum Objectives



SLP objectives

Requirements

- Measurable goals
 - Educational goals
 - Technology goals
 - Personal goals
- Specific
- Achievable
- Timeline

Standard = Destination



Curriculum = Roads



Books & Resources= *Pit Stops*









Teacher = Vehicle



What Kind of Vehicles Does Your Program Have?



Bare minimum



Completely out of touch



Pretty good and reliable



Passionate and Engaging

Our Programs


Goal

To replace negative experiences with positive educational experiences.





Programs should not...



Educational Programs should..

offer students an opportunity to design
a uniquely personalized education plans
that are tied to a curriculum.







CCSS-Common Core State Standards

- English Language Arts
- Math
- Social Studies
- Science
- Literacy in History
- Technical Subjects

CCR-College and Career Readiness

- Academic preparation for postsecondary education or training. Without the need for remedial coursework.
- Knowledge and Technical Prepare skills needed for employment

Standards



CCSS-Common Core State Standards



CCR-College and Career Readiness



Standards

Build a Curriculum

- Syllabus
- Focus for managed classroom
- Preparation for postsecondary
 Or employment





CCR Units of Study

ELA / Literacy

• 7 Units of Study in

English Language Arts

and Literacy

Math

7 Units of Study in Math

Integration Benefits

1. Promotes consistent expectations between K–12 and adult education systems so all students—whatever their pathway to graduation—will have access to the preparation they need for Post-Secondary programs.

Common Resources

2. Partnerships between and among states and programs to combine financial resources and human capital to create common tools and materials to support implementation.



Benefits: Alignment



3. Student **preparation** for new assessment models using knowledge and skills identified by the **CCSS** required for the attainment of a high school diploma or its equivalent (e.g., GED®).

English Language Arts (ELA)

The College and Career Readiness (CCR) Standards for Adult Education in English Language Arts (ELA)/Literacy embody three key advances in instruction inspired by the Common Core State Standards (CCSS).

English Language Arts



Three Focus Advances:

- 1. Increased text complexity
- 2. Prioritized evidence when reading and writing.
- 3. Building knowledge

ELA/Literacy Standards Key

How to Read a Standard

The citation at the end of each standard in the following charts identifies the CCSS strand, grade, and number (or standard number and letter, where applicable).

EXAMPLE- RI.4.3

for example, strands for.....

-Reading Informational Text

-Grade 4,

-Standard 3

WHY BUILD CURRICULUM FROM STANDARDS?

- 1.Instructor-driven
- 2. Evidence-based
- 3. Student-centered
- 4.Continuous
- 5.Collaborative
- 6.Solution-focused





What is LINCS?

LINCS is a national leadership initiative of the U.S. Department of Education, Office of Career, Technical, and Adult Education (OCTAE) to expand evidence-based practice in the field of adult education.

Purpose of LINCS

 Demonstrates OCTAE's commitment to delivering high-quality, on-demand educational opportunities to practitioners of adult education, so those practitioners can help adult learners successfully transition to postsecondary education and 21st century jobs.

Components of LINCS

- Resource Collection
- Professional Development
- Online community of Practice
- The Learning Portal

Purpose of Components

- These components provide adult educators with the
 - Information
 - -Resources
 - Professional development activities
 - -Online network
 - -"needed to enhance practice and ensure adult students receive high-quality learning opportunities."

Vision to Design:Reconstructing From the Outside In



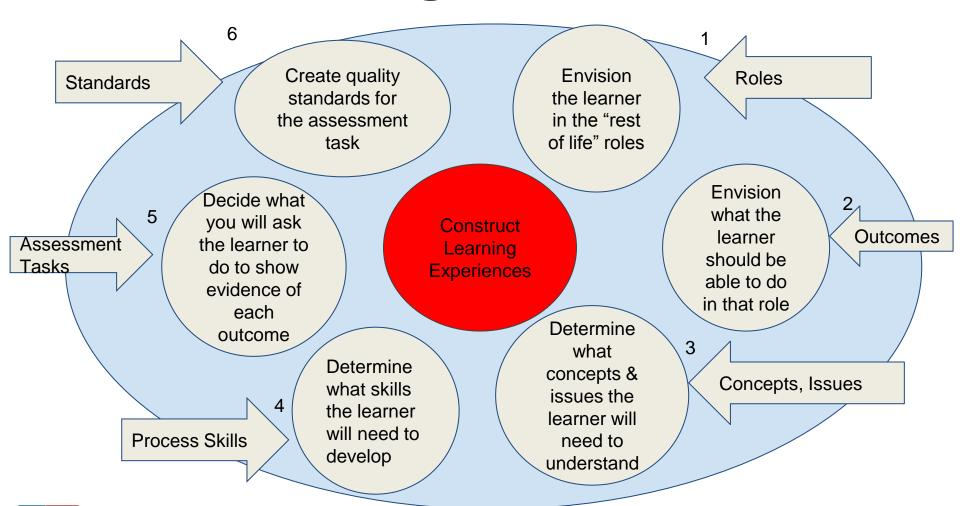


Outcomes Based Curriculum

Foundation of the Curriculum

- Learning outcomes drive the efforts of the entire system
- Determines what outcomes should be achieved by students
- Help students
 achieve those
 outcomes and
 assessing the results

Outcomes-Based Curriculum Design Model



Teach with Student Effectiveness in mind

Questions for **Directors** to ask staff

about the curriculum:



Questions to ask about your current curriculum

- 1. Is the curriculum aligned with the Arkansas CCR?
- 2. Do teachers have the opportunity to provide ongoing feedback regarding the program's curriculum?
- 3. Does the curriculum include skills which prepare students for college-readiness and the 21st century workforce?
- 4. Are teachers using the curriculum to guide decisions about instruction and assessment?

- 5. What are the strengths of our curriculum?
- 6. What are the weaknesses of our curriculum?
- 7. Is the curriculum actually being used? There are usually three curricula: the one on paper, the one the teachers think they're teaching, and the one that the students actually learn.

8. Are the teachers prepared and qualified to teach the curriculum? Is there adequate professional development to support teacher success?

9. Is there adequate administrative supervision to ensure that

the curriculum is being used?



- 10. Does the curriculum include suggestions for ways to differentiate learning for diverse learners?
- 11. Does the amount of information in the curriculum fit comfortably and realistically into the number of hours that the students meet each week, and the number of weeks in any school year?

- 13. Does your curriculum align with the **Student Learning Plans**?
- 14. How do you evaluate the impact of your curriculum?
- 15. How do you assess the teaching process?
- 16. How do you assess student achievement?
- 17. Do teachers submit written lesson plans based upon the curriculum?

Curriculum Plan & Timeline

State Office

Programs

1. Dissect Curriculum.

(Sept -Dec)

2.Examine GED ® Connections.

(Sept -Dec)

3. Research current curriculum

& resources in the programs.

(October - Dec)

1.Directors will need to look over and start answering the questions from new

Administrators Meeting.

(Sept-Dec)

 Elect or Nominate a teacher who can represent your program on a curriculum committee. (Sept -Dec)

Curriculum Plan

Program Visits

Talk to teachers, look over current curriculum and resources.(Sept-Jan)

- Find questions, concerns and needs of the teachers and curriculum.
- Clearly locate the connections of Curriculum, GED [®] and Employability skills
- Clearly locate connections of curriculum to SLP's
- Programs need to set up a curriculum rep that will serve on State Curriculum Committee.

Spring Training

Set up training starting based on curriculum Needs (Feb-July)

TOPICS

- 1. Curriculum standards
- 2. How to build a syllabus from curriculum
- 3. Active Engagement in the classroom
- 4. Math BASIC lesson plans
- 5. English lesson plans
- 6. Financial and Digital literacy

Anything we find that the programs need.

Infrastructure Costs and MOUs for One-Stops

Bridget Criner

Associate Director

Cara Summerfield

Program Advisor - NE Region



What is Required?

Each Core Partner Must:

- Provide access to its programs or activities
- Use a portion of its funds to support infrastructure and to provide career services
- Enter into a MOU with the Local WDB
- Participate in the operation of the one-stop delivery system consistent with the terms of the MOU
- Provide representation on the State and Local WDBs as required and participate in Board committees as needed

What are One Stops and How are They Connected to Our Programs?

Types of One Stops

Comprehensive

Affiliate

Comprehensive One-Stop

Is a physical location where job seekers and employer customers can access the programs, services, and activities of all required one-stop partners, along with any additional partners as determined by the Local WDB.

Comprehensive One-Stop

- At least one Title I staff physically present
- Career services provided by all partners
- Access to training services
- Access to partner program services
- Workforce and labor market information

Options for Providing Access

- Physical presence of staff member
- Physical presence of partner staff member appropriately trained to provide information
- Using direct linkage through technology to a program staff who can provide meaningful information or services

Affiliate One-Stop

- Supplemental access points consisting of one or more of the partners' services available
- Not mandated to provide access to every required partner program
- Must be physically and programmatically accessible to individuals with disabilities

Affiliate One-Stop

 Frequency of partner staff's physical presence determined through partner Memorandum of Understanding (MOU) negotiations

 Only those partners that participate in the affiliate centers are required to contribute to the infrastructure costs

MOU

 Product of local discussion and negotiation to ensure successful integration and implementation of partner programs

MOU

- Purpose To establish the roles and responsibilities of the Local WDB, the chief elected official (CEO) and the onestop partners in relation to the operation of the one-stop delivery system
- All required partners must be included in the MOU

Negotiation Considerations

- Common Mission
- Goals and objectives of the area's Regional or Local Plan
- Business/Industry needs
- Student/Client Needs

Developing customer-focused service delivery

Key Elements of the MOU

Services Other Contributors

Referrals Modification Process

Access Signatures

Duration Appeals

One-Stop Operating Budget

One Stop Operating Budget

The one-stop operating budget is the financial plan that the partners and Local WDB agree will be used to achieve the MOU's goals of delivering services in a local area.



One Stop Operating Budget

The operating budget must include (among other things), agreement on funding the costs of services and operating costs of the system, including:

- infrastructure costs
- additional costs (must include applicable career services; may include shared operating costs and shared services)

The Extent of the MOU

- Expanded workforce services for individuals at all levels of skill and experience.
- Access to multiple employment and training resources.
- Integrated and expert intake process for all customers entering the American Job Centers.
- Integrated and aligned business services strategy among American Job Center partners.

The Extent of the MOU

- Ensures relevance to labor market conditions.
- Expanded community and industry outreach.
- Strengthened partnerships.
- Encourages efficient use of accessible information technology.

What is an Infrastructure Agreement?

- ☐ IFA is a mandatory component of the local Memorandum of Understanding (MOU).
- ☐ IFA contains infrastructure costs budget which is an integral component of the one-stop operating budget.
- ☐ IFA describes a reasonable cost allocation methodology.
- □ Local Workforce Development Board (WDB) may negotiate umbrella or individual IFAs for one or more one-stop centers.

What is an Infrastructure Agreement?

- ☐ Strongly recommended that IFA be negotiated along with additional costs.
- ☐ Change in one-stop partners or appeal by one-stop partner's infrastructure cost contributions requires a modification.

What Must an IFA Include?

- Period of time in which the IFA is effective.
- Identification of the infrastructure costs budget.
- Identification of all one-stop partners, CEO(s), and the Local WDB participating in the IFA.
- A description of the periodic modification and review process.

What Must an IFA Include?

- Information on the steps the Local WDB, CEO(s), and one-stop partners used to reach consensus or the assurance that the local area followed the SFM process.
- A description of the process partners will use to resolve issues impeding a consensus related to infrastructure funding.

34 CFR 463.755



IFA Requirements for Partner Contributions

- All partner contributions to the costs of operating and providing services within the onestop center system must:
- Be based on proportionate use and relative benefit received.
- Adhere to the partner program's federal authorizing statute.
- Adhere to the Federal cost principles requiring that costs are reasonable, necessary, and allocable.

Infrastructure Funding Agreement

 While not required by statute, the Departments consider it essential that the IFA include the signatories of individuals with authority to bind the signatories to the IFA, including all one-stop partners, CEO, and Local WDB participating in the IFA.

Infrastructure Costs

- Infrastructure costs are non-personnel costs necessary for the general operation of the one-stop center.
- Non-personnel costs are all costs that are not compensation for personal services.
 - Rent
 - Utilities
 - Equipment
- Costs related to services performed by contract vendors are non-personnel costs.

Personnel Costs

- Salaries
- Wages
- Fringe Benefits
- Any person(s) contributing to the function of the one-stop.

Cost Allocation Options

- Number of customers frequenting the center
- Number of full-time equivalent (FTE) staff

 Square footage – Up until now, this is how it's being calculated by DWS

Space Allocation

Travel



THANK YOU

